# Induro TM HPL-faced FRP



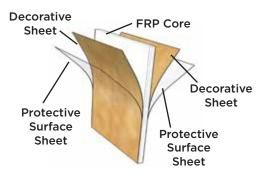
# Wall protection for high traffic areas.



Bang!
Tough surface prevents
wall damage.



Eliminates the need for spot repairs.



Slam Dunk!
The easiest, most affordable way to apply HPL to walls.

Stands up. To just about anything.

# What is HPL Faced FRP

The ultimate in wall protection, High Pressure Laminate (HPL)-faced FRP is an exceptionally wear resistant panel created through an exclusive process of thermally bonding melamine impregnated surfacing materials directly to the FRP core. Designed to match and coordinate with popular high pressure laminates, the panels are available in a wide array of woodgrains, solid colors and abstract prints.

## Scratch Resistant Test







**HPL-faced FRP Panel** 

## **Impact Test**

ASTM D5420-04 product on 1/2" drywall



Rigid plastic wall panel Complete structural failure



HPL-faced FRP wall panel nominal damage

## **Panel Information**

#### **Panel Sizes**

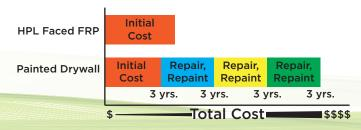
Panel Dimension - 47 ½" x 95 ½" x 3/32" (nominal)

Class A and Class C fire-ratings.

Material conforms with NFPA Life Safety Code Class A fire rating.

Coordinates beautifully with
HPL tabletops and case goods.

## **HPL Faced FRP vs. Painted Drywall**






When durability is essential.

# Finish Options

## **Faux Woodgrains**



7925 Monticello Maple



7061 Natural Pear




FP610 Hard Rock Maple



7922 Brighton Walnut



7924 Biltmore Cherry



7939 Blonde Echo

## **Abstract Patterns**



4143 Neutral Glace




4746 Woolamai Brush Graphic Spectrum



FP612



4810 **Titanium** 



4873 Western Bronze



4878 Pewter Mesh



4745 Maroochy Brush



## **Solid Colors**



D354 Designer White



D381 Fashion Grey











# **Trim Options**

#### **Designer Aluminum Trim**

Available in Clear Satin Anodized or Harmonizing Aluminum



Ribbed F566



Radius F567



Square Channel F568

#### **Harmonizing Aluminum Trim**

Durable painted Aluminum Trim Molding harmonizes with any FRP finish.



Inside Corner Outside Corner A551



A560



Division A565



Edge A570

#### **Anodized Aluminum Trim**

Satin, Bright Satin, or Black Satin Anodized Aluminum Trim Molding for use with any FRP finish.



Inside Corner F551



**Outside Corner** F560



Division F565



Edge F570

### **Hand Rails & Corner Guards**

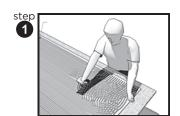


mX7 Series Flat Hand Rail



mX8 Series Accent Strip

# Installation




Using suggested trowel, spread adhesive for 100% coverage within 2" from each edge.



Apply a 1/4" thick bead of Marlite C-109 Cartridge Adhesive 3/4" in from edges and cutouts.



Flex panel to fit in trim and press in place.



Press & roll from over entire panel.

Use only approved adhesives & Sealants.











LIT-FRP-202102 effective date: 01/31/21 copywrite 2021

Follow us on:











www.marlite.com (800) 377-1221